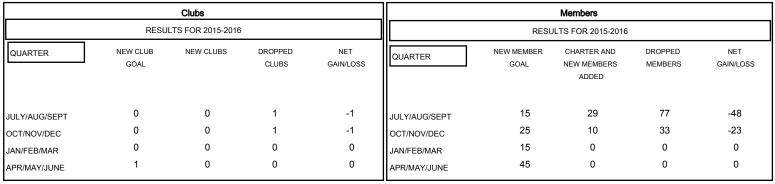


## MONTHLY MEMBERSHIP PROGRESS REPORT

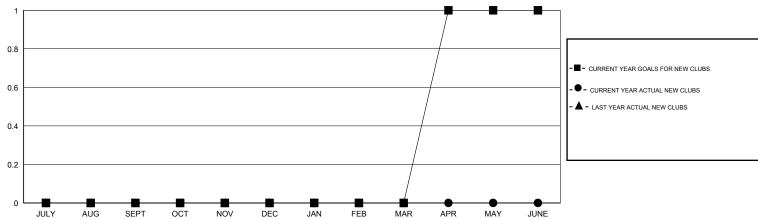
## District 43 E

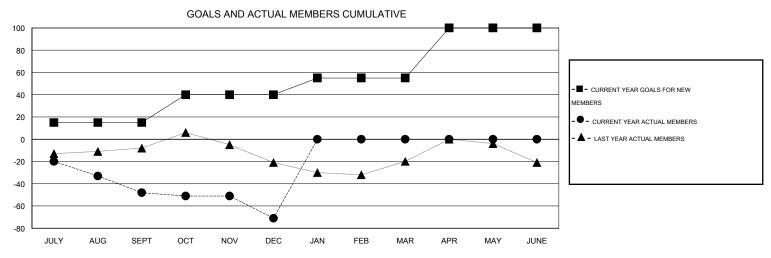
Results as of: 12/31/2015

GMT: THOMAS MATNEY LOCATION KENTUCKY GMT CA 1



## GOALS AND ACTUAL NEW CLUBS CUMULATIVE





| DROPPED CLUBS: 2 |     | 16 CLUBS OF 38 ADDED 1 OR MORE<br>NEW MEMBERS | GENDER DISTRIBUTION   |              |     |
|------------------|-----|---|-----------------------|--------------|-----|
|                  |     |   | MALE                  | 722 (70.51%) |     |
|                  |     |   | FEMALE                | 302 (29.49%) |     |
| DROPPED MEMBERS  |     |   |                       |              |     |
| DECEASED         | 10  | CLICK HERE FOR HEALTH ASSESSMENT DATA         |                       |              |     |
| CLUB CANCELLED   | 0   |   | FAMILY UNIT MEMBERS   |              | 262 |
| OTHER            | 100 |   | HEAD OF HOUSEHOLD     |              | 127 |
| TOTAL            | 110 |   | NON-HEAD OF HOUSEHOLD |              | 135 |